Average Wages Dane County Child Care Group Centers



- Group programs include regulated group centers, school age programs, preschools, camps, and Head Start programs.
- All responses were gathered electronically and submitted directly from each program.
- Responses are based on approximately 30% return rate.
- Previous 4-C wages surveys were structured differently. This report focuses on 2018 data.

Prior to 2018, wages and benefits survey questions were included in the annual Business Information Form (BIF). This wages survey was sent out via email to all group programs in the 4-C service delivery area in spring and not at the same time as the annual BIF.

Definitions:

Average Starting Wage = Median Starting Wage = Average Wage = Median Wage = Minimum Wage = Maximum Wage = average hourly wage for NEWLY HIRED staff the middle value of wages for NEWLY HIRED staff the average hourly wage of CURRENT STAFF the middle value of wages for CURRENT STAFF the minimum hourly wage of CURRENT STAFF the maximum hourly wage of CURRENT STAFF

Salary wages were divided by 2,080 to convert to hourly wages

	Dane County Group Center Wages - Summary by Position														
Position		erage ing Wage	1.00	ledian ing Wage	Aver	age Wage	Med	dian Wage	Minir	num Wage	Maximum Wage				
Director	\$	19.81	\$	18.25	\$	22.42	\$	20.00	\$	15.00	\$	50.00			
Assistant Director	\$	15.81	\$	15.00	\$	19.77	\$	18.00	\$	12.00	\$	30.00			
Program Coordinator	\$	17.04	\$	16.00	\$	20.08	\$	18.00	5	15.00	\$	33.43			
Site Supervisor	\$	16.29	\$	14.75	\$	18.39	\$	15.95	\$	14.00	\$	30.00			
Group Leader	\$	14.33	\$	15.00	\$	18.06	\$	17.17	\$	10.00	\$	21.00			
Lead Teacher	\$	13.79	\$	13.00	\$	16.01	\$	16.00	\$	10.00	\$	29.19			
Assistant Teacher	\$	11.03	\$	11.00	\$	12.39	\$	12.17	\$	7.25	\$	18.95			
Substitute Teacher	\$	12.15	\$	12.00	\$	13.87	\$	13.50	\$	9.00	\$	20.71			

Highlights and Key Findings:

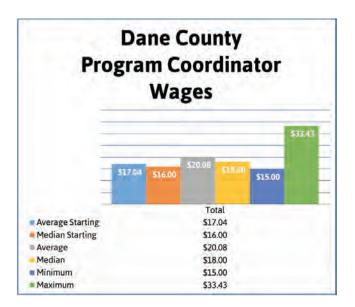
Many of the positions had a wide range in their minimum and maximum wages.

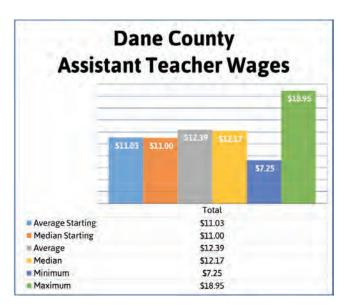
An average and median wage value was included for all positions. Average data can generally give a good representation of data. However, when using averages, adding one extreme value can pull the average up or down and therefore may give a misrepresentation. Median values are the exact middle of the range and are another tool to evaluate the data.

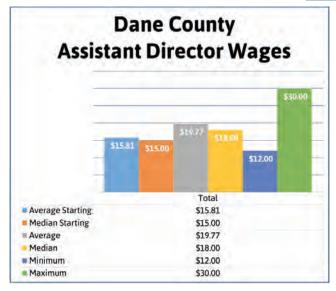
Each staff position duties and responsibilities tend to vary for each program. The Department of Children and Families licensing rules will indicate entry level training that is approved for child care workers. This can be found on the <u>DCF website</u>.

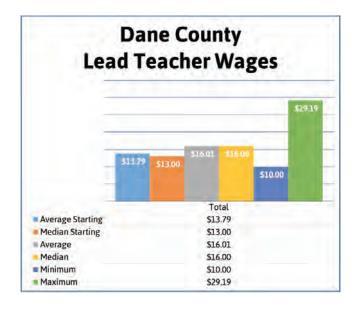


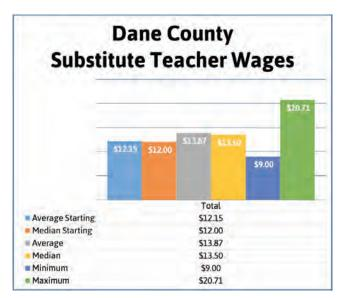
	Dane County Director Wages											
					\$50.00							
	\$19.81 \$18.25	\$12.42	\$20.00	\$15.00								
	1	To	tal									
and the second												
Average Starting		\$19	9.81									
Median Starting		\$19 \$18	9.81 3.25									
Median Starting Average		\$19 \$18 \$22	9.81 3.25 2.42									
Median Starting		\$19 \$18 \$22 \$20	9.81 3.25									



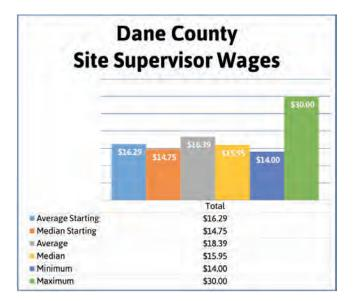


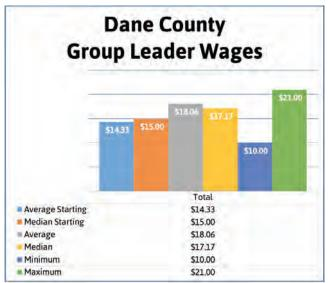








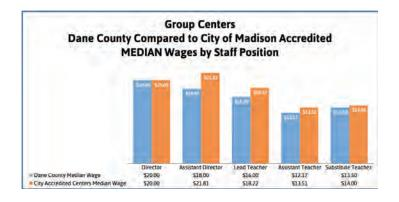


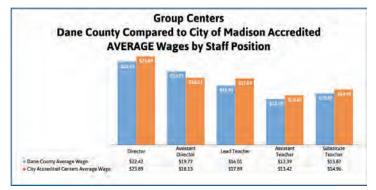


Dane County Group Centers Compared to City of Madison Accredited Group Centers

- City of Madison Accreditation is a voluntary accreditation process based on a set of quality standards. The standards are designed to promote the optimal development of the child.
- For more information on City of Madison Accreditation, please visit their <u>website</u>.
- Survey responses returned for some positions were low, could not produce valid statistical results and were not included in the survey analysis.

Position Director	Dane Cou Dane County Average Starting Wage		Dane County Median Starting Wage		City Accredited Centers Average Starting Wages		City of M City Accredited Centers Median Starting Wage				City Accredited Centers Minimum Wage				Center W City Accredited Centers Maximum Wage		Dane County Average Wage		Dane County Median Wage		City Accredited Centers Average Wage		City Accredited Centers Median Wage	
	s	19.81	5	18.25	\$	21.84	s	19.00	\$	15.00	s	15.39	s	50.00	5	36.00	s	22.42	s	20.00	s	23.89	\$	20.00
Assistant Director	5	15.81	\$	15.00	\$	16.40	s	15.00	\$	12.00	\$	15.00	5	30.00	\$	24.52	\$	19.77	s	18.00	\$	18.13	\$	21.81
Lead Teacher	\$	13.79	\$	13.00	\$	15.67	5	15.00	\$	10.00	\$	11.97	5	29.19	\$	29.19	\$	16.01	5	16.00	\$	17.89	\$	18.22
Assistant Teacher	\$	11.03	\$	11.00	s	11.75	\$	11.97	\$	7.25	\$	9.35	\$	18.95	\$	18.95	\$	12.39	\$	12.17	\$	13.42	\$	13.51





2018 Average Wages Dane County Group Child Care Centers